

TRUSTED BATTERY SOLUTIONS















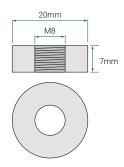


PS-120PzV1500 2V 1500 AH @ 10-hr. 2V 1896 AH @ 100-hr.

Rechargeable Sealed Lead Acid Battery PSOPzV - Tubular Gel Series

TERMINALS: (mm)

T11: Threaded insert with 8mm stud fastener



Torque: 11.0~14.7 Nxm

FEATURES

- Tubular plate and gel electrolyte for increased performance, service life and reliability
- Superior cyclic performance
- Enhanced overcharge endurance
- 20 year design life in float applications
- Excellent recovery from over discharge situations
- Rugged impact resistant ABS case and cover (UL94-HB) Also available to UL94-V0

APPROVALS

- Approved for transport by air. D.O.T., I.A.T.A., F.A.A. and C.A.B. certified
- U.L. recognized
- ISO9001:2015 Quality management systems

DIMENSIONS: inch (mm)







L: 10.8 (275) **W**: 8.27 (210) **H:** 31.3 (796) **HT:** 32.7 (831) Tolerances are +/- 0.11 in. (+/- 3mm) for all dimensions. All data subject to change without notice.

PERFORMANCE SPECIFICATIONS

I LKI OKMANGE 31 EGITGATIONS		
Nominal Voltage		2 volts (1 cell)
Nominal Capacity		
100-hr.	(1.80 volts)	1896.0 AH
20-hr.	(1.80 volts)	1604.0 AH
10-hr.	(1.80 volts)	1500.0 AH
5-hr.	(1.75 volts)	1285.0 AH
3-hr.	(1.75 volts)	1131.0 AH
1-hr.	(1.60 volts)	849.0 AH
Approximate Weight		254 lbs. (115 kg)
Internal Resistance (approx.)		0.3 milliohms
Shelf Life (% of nominal capacity at 68°F (20°C)		
1 Month		97%
3 Month		91%
6 Month		83%
Operating Temperature Range		
Charge		5°F (-15°C) to 122°F (50°C)
Discharg	je	-4°F (-20°C) to 140°F (60°C)
Case		ABS Plastic

CORPORATE HEADOUARTERS (USA AND INTERNATIONAL EXCLUDING EMEA)

Power-Sonic Corporation

7550 Panasonic Way, San Diego, California 92154

T: +1 (619) 661 2020

F: +1 (619) 661 3650

E: customer-service@power-sonic.com

POWER-SONIC EUROPE LIMITED (EMEA - EUROPE, MIDDLE EAST AND AFRICA)

3 Buckingham Square, Hurricane Way, Wickford,

Essex SS11 8YQ T: +44 (0)1268 560686

F: +44 (0)1268 560902

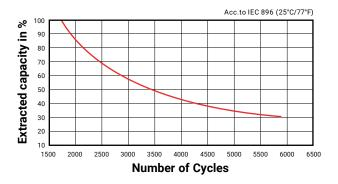
E: salesEMEA@power-sonic.com



PS-120PzV1500 2V 1500 AH @ 10-hr. 2V1896 AH @ 100-hr.

Rechargeable Sealed Lead Acid Battery PSOPzV - Tubular Gel Series

CYCLE LIFE IN RELATION TO DEPTH OF DISCHARGE



CHARGING

Cycle Applications: Apply constant voltage charge at 2.35v/c - 2.45v/c (14.1 - 14.7v for 12v Monobloc) at 20°C. Initial charging current should be set at less than 0.25C Amps. Switch to float charge to avoid overcharging.

"Float" or "Stand-By" Service: Apply constant voltage charge of 2.25v/c - 2.30v/c (13.5 to 13.8 volts for 12v Monobloc at 20°C. When held at this voltage, the battery will seek its own current level and maintain itself in a fully charged condition.

Temperature Compensation: Charging Voltage for both Cyclic and Standby applications should be regulated in relation to ambient temperature. As temperature rises charging voltage should be reduced to prevent overcharge and increased as temperature falls to avoid undercharge.

For further charging information including temperature compensation factors, see Power Sonic Technical Manual/ Power Sonic Charger specifications.

APPLICATIONS

- Solar
- UPS
- Wind
- Utilities
- Telecommunications

CORPORATE HEADOUARTERS

(USA AND INTERNATIONAL EXCLUDING EMEA)

Signalling (airport, railway, seaport)

POWER-SONIC EUROPE LIMITED

(EMEA - EUROPE, MIDDLE EAST AND AFRICA)

Power-Sonic Corporation 7550 Panasonic Way, San Diego, California 92154

To ensure safe and efficient operation always refer to the latest edition of our Technical Manual, as published on our website.

© 2018. Power-Sonic Corporation. All rights reserved. All trademarks are the property of their respective owners.

All data subject to change without notice. E&O.E

T: +1 (619) 661 2020 F: +1 (619) 661 3650

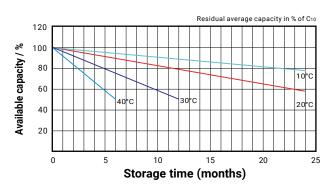
E: customer-service@power-sonic.com

3 Buckingham Square, Hurricane Way, Wickford, Essex SS11 8YQ

T: +44 (0)1268 560686 **F**: +44 (0)1268 560902

E: salesEMEA@power-sonic.com

GENERAL RELATION OF CAPACITY VS. STORAGE TIME



CHARGERS

Power Sonic offers a wide range of chargers suitable for batteries up to 100AH.

Please refer to the Charger Selection Guide in our specification sheets for "C-Series Switch Mode Chargers" and "Transformer Type A and F Series".

Please contact our Technical department for advice if you have difficulty in locating suitable models.

FURTHER INFORMATION

Please refer to our website www.power-sonic.com for a complete range of useful downloads, such as product catalogs, material safety data sheets (MSDS), ISO certification, etc.

