



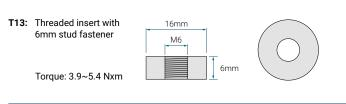




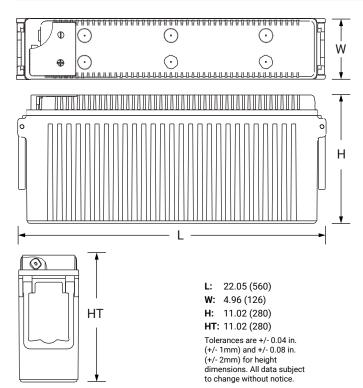
# PGFT-12V180 12V 190.0 AH @ 20-hr. 12V 180.0 AH @ 10-hr.

**Rechargeable Sealed Lead Acid Battery** PG FT - Long Life Front Terminal Series

### TERMINALS: (mm)



### **DIMENSIONS:** inch (mm)



### **CORPORATE HEADOUARTERS** (USA AND INTERNATIONAL EXCLUDING EMEA)

**Power-Sonic Corporation** 7550 Panasonic Way, San Diego, California 92154 T: +1 (619) 661 2020 F: +1 (619) 661 3650 E: customer-service@power-sonic.com

### **POWER-SONIC EUROPE LIMITED** (EMEA – EUROPE, MIDDLE EAST AND AFRICA)

3 Buckingham Square, Hurricane Way, Wickford, Essex SS11 8YQ T: +44 (0)1268 560686

- F: +44 (0)1268 560902
- E: salesEMEA@power-sonic.com

To ensure safe and efficient operation always refer to the latest edition of our Technical Manual, as published on our website. © 2018. Power-Sonic Corporation. All rights reserved. All trademarks are the property of their respective owners. All data subject to change without notice. E&0.E

# **FEATURES**

 Absorbent Glass Mat (AGM) technology for superior performance

10

- Superb high-rate discharge characteristics ensures • reliable performance in UPS and telecom applications
- Proven valve regulated technology that guarantees safe operation without maintenance
- Rugged impact resistant ABS case and cover • (available to UL94:V-0)
- Thick plate design and efficient gas recombination yield a • service life of 10 - 12 years in standby mode
- Front terminal design suited for 19" & 21" cabinets

# **APPROVALS**

- Approved for transport by air. D.O.T., I.A.T.A., F.A.A. and C.A.B. certified
- U.L recognized •
- ISO9001:2015 Quality management systems

### **PERFORMANCE SPECIFICATIONS**

Nominal Voltage	12 volts (6 cells)
Nominal Capacity   20-hr. (9.50A to 10.80 volts)   10-hr. (18.0A to 10.80 volts)   5-hr. (32.7A to 10.50 volts)   3-hr. (49.5A to 9.60 volts)   1-hr. (120.0A to 9.60 volts)	190.0 AH 180.0 AH 163.5 AH 148.5 AH 120.0 AH
Approximate Weight	119.1 lbs. (54.0 kg)
Internal Resistance (approx.)	2.9 milliohms
Max Short-Duration Discharge Current (10 Sec.)	1900 amperes
<b>Shelf Life</b> (% of nominal capacity at 68°F (20°C) 1 Month 3 Month 6 Month	97% 91% 83%
<b>Operating Temperature Range</b> Charge	5°F (-15°C) to 122°F (50°C)

Charge Discharge

Case

ABS Plastic

-4°F (-20°C) to 140°F (60°C)

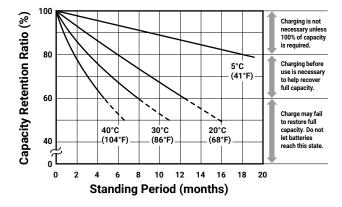
# power-sonic.com



# PGFT-12V180 12V190.0AH @ 20-hr. 12V 180.0AH @ 10-hr.

**Rechargeable Sealed Lead Acid Battery** PG FT – Long Life Front Terminal Series

### **GENERAL RELATION OF CAPACITY VS. STORAGE TIME**



## **CHARGERS**

Power Sonic offers a wide range of chargers suitable for batteries with a variety of capacities.

Please refer to our website for more information on our switch mode and transformer type chargers.

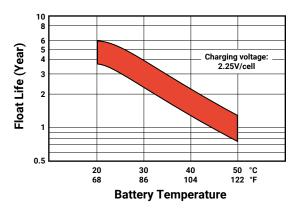
Please contact our technical department for advice if you have difficulty in locating a suitable charger.

# FURTHER INFORMATION

Please refer to our website www.power-sonic.com for a complete range of useful downloads, such as product catalogs, material safety data sheets (MSDS), ISO certification, etc.



### **CYCLE LIFE IN RELATION TO DEPTH OF DISCHARGE**



## CHARGING

Cycle Applications: Apply constant voltage charge at 2.35v/c - 2.45v/c (14.1 - 14.7v for 12v Monobloc) at 20°C. Initial charging current should be set at less than 0.25C Amps. Switch to float charge to avoid overcharging.

"Float" or "Stand-By" Service: Apply constant voltage charge of 2.25v/c - 2.30v/c (13.5 to 13.8 volts for 12v Monobloc at 20°C. When held at this voltage, the battery will seek its own current level and maintain itself in a fully charged condition.

Temperature Compensation: Charging Voltage for both Cyclic and Standby applications should be regulated in relation to ambient temperature. As temperature rises charging voltage should be reduced to prevent overcharge and increased as temperature falls to avoid undercharge.

For further charging information including temperature compensation factors, see Power Sonic Technical Manual/ Power Sonic Charger specifications.

# APPLICATIONS

A whole range of CYCLIC applications including but not limited to:

- UPS •
- Telecommunications
- Data Center
- Emergency Lighting

### **CORPORATE HEADOUARTERS** (USA AND INTERNATIONAL EXCLUDING EMEA)

**Power-Sonic Corporation** 7550 Panasonic Way, San Diego, California 92154 T: +1 (619) 661 2020 F: +1 (619) 661 3650 E: customer-service@power-sonic.com

Hurricane Way, Wickford, Essex SS11 8YQ T: +44 (0)1268 560686 F: +44 (0)1268 560902

3 Buckingham Square,

E: salesEMEA@power-sonic.com

**POWER-SONIC EUROPE LIMITED** (EMEA – EUROPE, MIDDLE EAST AND AFRICA)

Utility

To ensure safe and efficient operation always refer to the latest edition of our Technical Manual, as published on our website. © 2018. Power-Sonic Corporation. All rights reserved. All trademarks are the property of their respective owners. All data subject to change without notice. E&0.E